

# Consider Ultra-Protection with our most secure entryway.

**Ultra Industrial Series Cantilever Gates** are engineered for both security and architectural appeal for openings from 6' to 50' wide. As tough as these gates are, the sliding mechanisms are designed so even our largest gate can be easily opened and closed with one hand. But, they are easily adapted for use with access control systems and existing security systems.

All the components of an Ultra Gate are custom designed, factory assembled and built to last, using our high-strength Ultrum Alloy and stainless-steel fasteners, and then 100% welded at all connections and joints. The entire assembly is protected with our Powercoat™ finish, a durable finish that is twice as thick as most other types of paints and enamels; mill finish gates are available. All Ultra gates are made in the U.S.A., in Ultra's manufacturing facility, and come with a 5-year limited warranty.

#### We push everything to the edge.

#### Specifications - Industrial Series Cantilever Gates

Gates are available for openings 6' to 50' W and 4', 5', 6', 7', and 8' H; custom sizes available. Hardware is included.

Frames consist of vertical and diagonal 2" square aluminum tubing with 1/8" wall thickness for superior sag protection

Posts are 4" schedule 40 galvanized with .125 thickness

Gates include a Y-shaped gate receiver for ease of operation

Cantilever Gates conform to ASTM specification F-1184

All gate hardware meets or exceeds ASTM specifications F-626 and A-153

All gates are equipped with a Safety Seal which protects the filler material

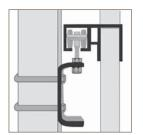
#### Aluminum Cantilever Gates

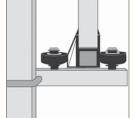
#### **Industrial Series Mill Finish**

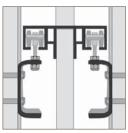
These gates are manufactured with mill finish aluminum and never require painting. Both chainlink and wood are common filler material, but just about any other filler material can be specified to meet unusual jobsite requirements.

Ultra Cantilever Gate frames and tracks are fabricated from

Ultrum Alloy, a 6005-T5 alloy with a minimum 35,000 psi. Truck assemblies consist of two heavy-duty swivel trucks on four horizontal wheels with factory sealed and lubricated bearings. There are two high-impact lateral wheels for proper alignment of the truck within the top track. Top tracks conceal truck assemblies for protection against the elements. All truck assemblies are designed to reduce lateral movement. Single track and double track models are available.







**Upper Track** 

**Lower Track** 

**Double Track** 

### Designer Accessories

Ultra Gates are a functional and attractive addition wherever they are used, and our cast aluminum designer accessories make an even bolder architectural statement. There are scrolls, butterflies, circles and two styles of finials that can be integrated into your gate design.

## Architecturally Appealing Colors

Ultra Fencing, Railing, Gates and Designer Accessories are available in six classic colors as well as custom specified hues. All colors are applied with a special Powercoat™ finish to resist harsh weather and heat. Custom colors are available with a modest upcharge.



Colors shown represent an approximate comparison and may vary slightly from actual product color.

#### Environmentally Responsible



Ultra is proud to use recycled aluminum in our products. Aluminum is the most commonly recycled metal in the world. Our powder coating process is environmentally friendly and virtually pollution-free.



**ULTRA**FENCE.COM | 800.656.4420



Industrial Series Mill Finish Cantilever Gate



**Industrial Series Cantilever Gate** 



Industrial Series Cantilevered Estate Gate







